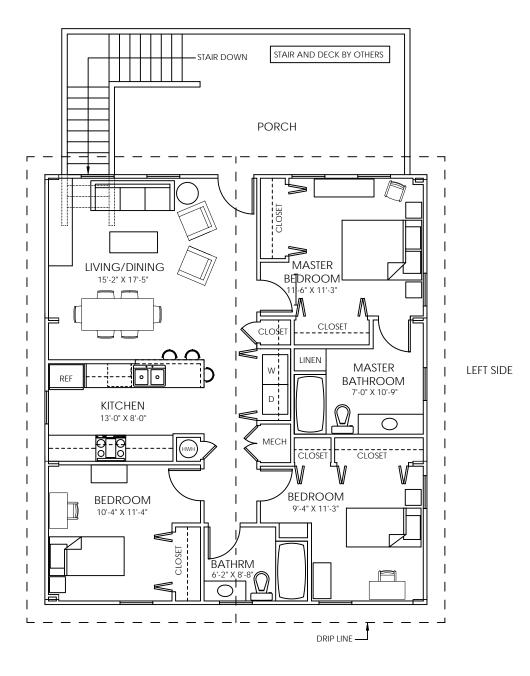


Kodiak Steel Homes, Inc 7301 Industry Drive North Little Rock, AR 72117



STAIR AND DECK BY OTHERS CONCRETE PIER STEEL LINE STEEL LINE ABOVE CROSS BRACING ABOVE CROSS BRACING ABOVE RIGHT SIDE LEFT SIDE GARAGE STEEL LINE

BACK

FIRST FLOOR PLAN

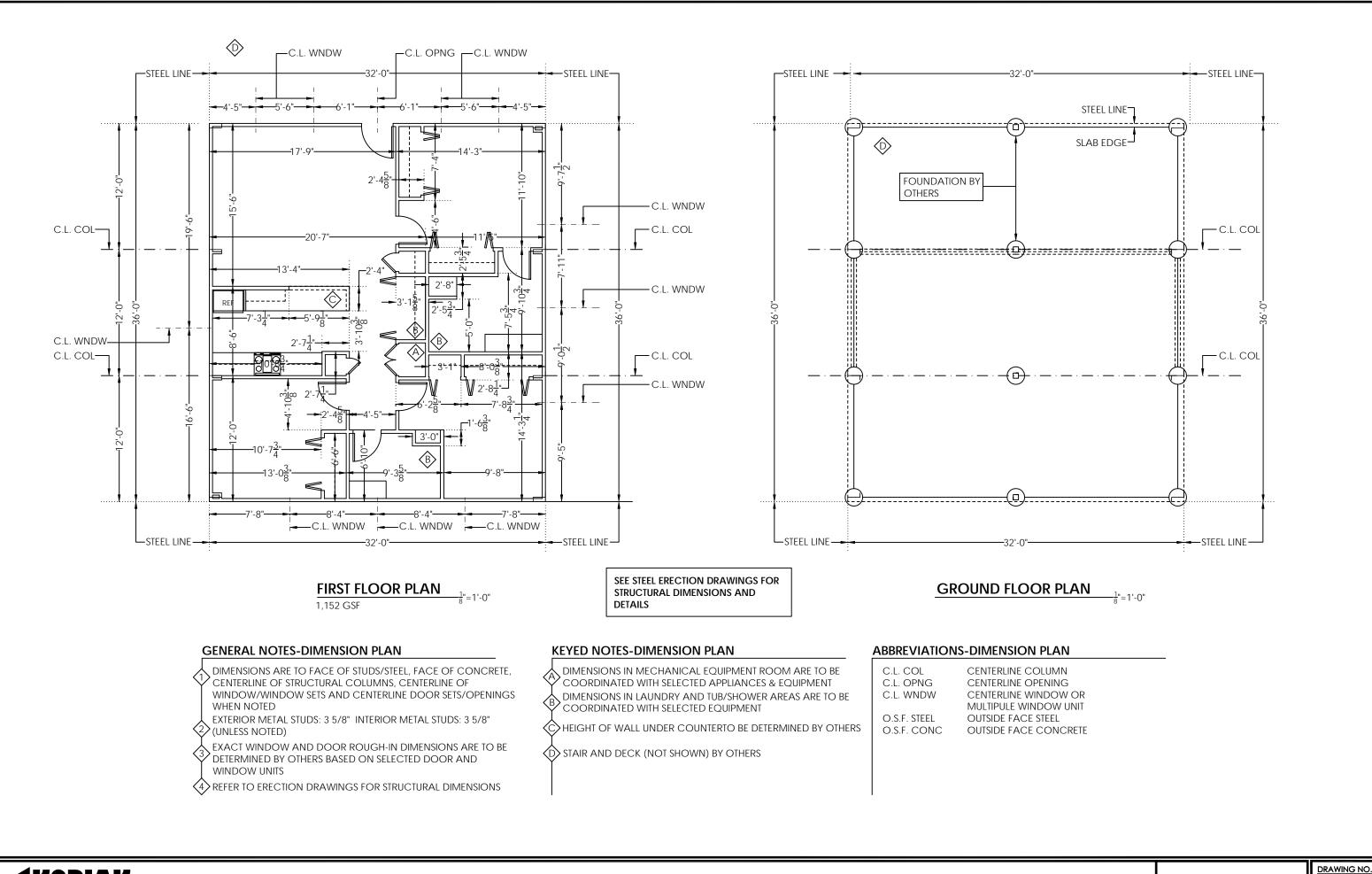
1,152 GSF

1,152 GSF

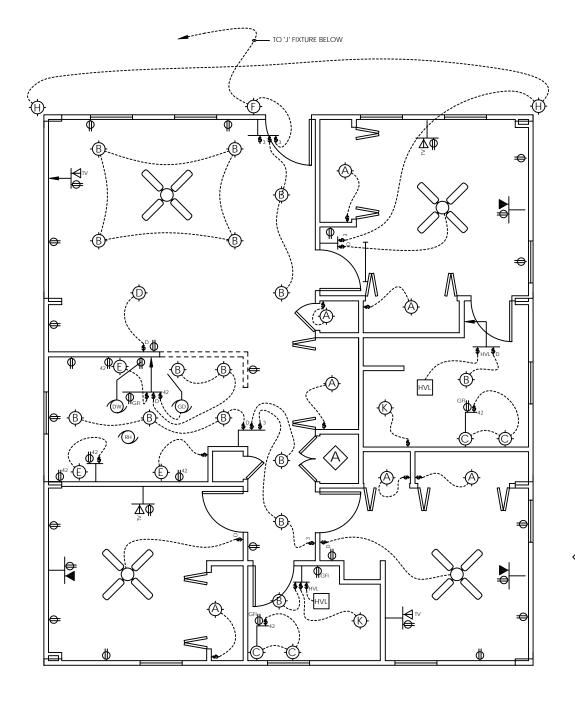
GROUND FLOOR PLAN

BACK

RIGHT SIDE







FLECTRICAL LEGEND

ELECTRICAL LEGEND			
+	DUPLEX RECPTACLE		
#	FOURPLEX RECPTACLE		
GFI	GROUND FAULT INTERRUPT DUPLEX RECEPTACLE		
W₽	WATERPROOF DUPLEX RECEPTACLE		
\$	SWITCH		
\$ ^D	DIMMER SWITCH-PRESET OR FAN REOSTAT AS NEEDED		
\$ 3	3 WAY SWITCH		
\$ ^{HVL}	HEAT-VENT-LIGHT SWITCH		
•	TELEPHONE OUTLET		
₩	TELEVISION OUTLET		
(DW)	DISH WASHER		
(G)	GARBAGE DISPOSAL		
(AC)	AIR CONDITIONING CONDENSING UNIT		
(RH)	RANGE HOOD		
(WP)	WHIRLPOOL		
ſ	DISCONNECT		
	PANEL		

LIGHT FIXTURE SCHEDULE

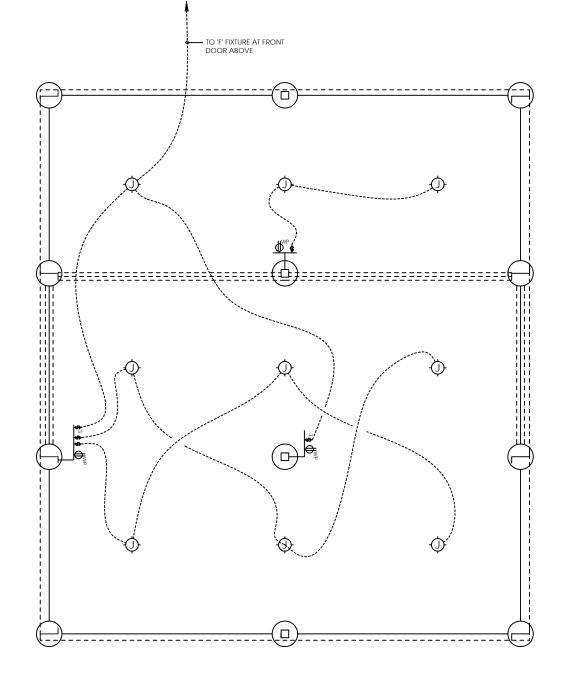
\Diamond	SURFACE MOUNTED CEILING FIXTURE		
⅌	RECESSED CAN		
Ó	SURFACE MOUNTED WALL SCONCE EA SIDE LAVATORY		
ф	SUSPENDED CEILING FIXTURE		
(UNDER WALL CABINET LIGHTING		
(EXTERIOR SCONCE		
\oplus	SOFFIT MOUNTED EXTERIOR TWIN FIXTURE SECURITY LIGHT		
\Diamond	EXTERIOR SURFACE MOUNTED FIXTURE		
(V)	WATERPROOF RECESSED CAN		
		CEILING FAN WITH LIGHT KIT	
HVL	HEAT-VENT-2 LEVEL LIGHT		
VL	VENT-2 LEVEL LIGHT		

GENERAL NOTES-ELECTRICAL PLAN

- 1. THIS ELECTRICAL DRAWING IS A SUGGESTED DESIGN ONLY, THE OWNER IS RESPONSIBLE FOR THE FINAL ELECTRICAL DESIGN
- 2. THE INSTALLATION OF ALL ELECTRICAL DEVICES AND SYSTEMS IS TO BE PREFORMED BY INDIVIDUALS OR COMPANIES LICENSED IN THE JURISDICTION IN WHICH THE WORK OCCURS AND IS TO MEET THE REQUIREMENTS OF ALL APPLICABLE CODES AND ORDINANCES
- ELECTRICAL CONTRACTOR IS TO COORDINATE HIS WORK WITH THE WORK OF THE MECHANICAL CONTRACTOR AND IS TO PROVIDE POWER AS NEEDED FOR MECHANICAL EQUIPMENT.
- 4. ELECTRCIAL CONTRACTOR IS TO VERIFY POWER REQUIREMENTS FOR ALL KITCHEN, LAUNDRY AND OTHER EQUIPMENT REQUIRING POWER
- 5. MECHANICAL CONTRACTOR IS TO PROVIDE DUCT WORK FOR RANGE HOOD WHEN REQUIRED SWITCH PLATES FOR RECEPTACLES, SWITCHES AND OTHER DEVICES ARE TO BE OF THE COLOR AND DESIGN SPECIFED BY THE OWNER

KEYED NOTES-ELECTRICAL PLAN

POWER FOR OWNER SELECTED HEATING, VENTILATING AND AIR CONDITIONING SYSTEM TO BE DETERMINED BY OTHERS



 $\underline{\text{GROUND FLOOR PLAN-ELECTRICAL}}_{\frac{1}{8}"=1"-0"}$

FIRST FLOOR PLAN-ELECTRICAL 1"-0"

ELECT